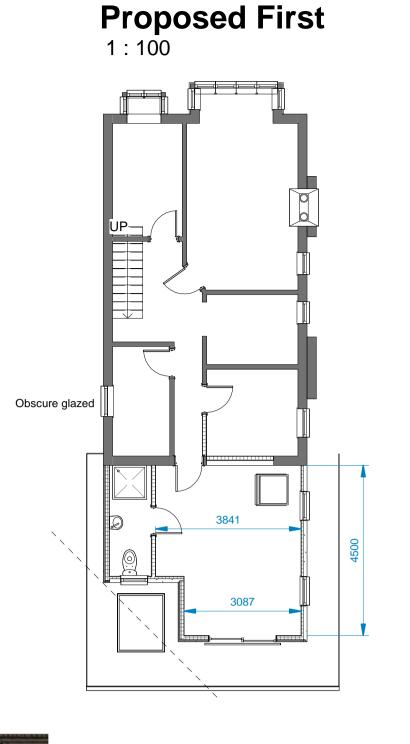
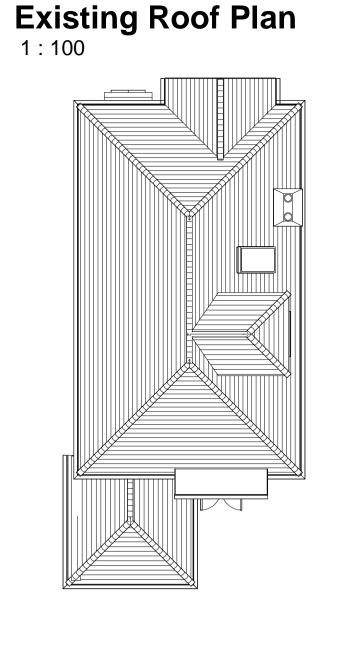
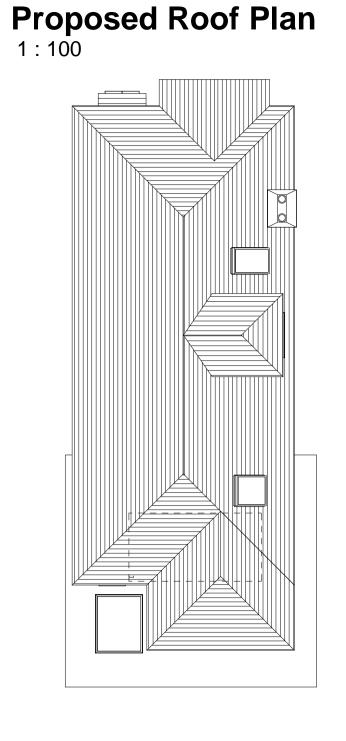
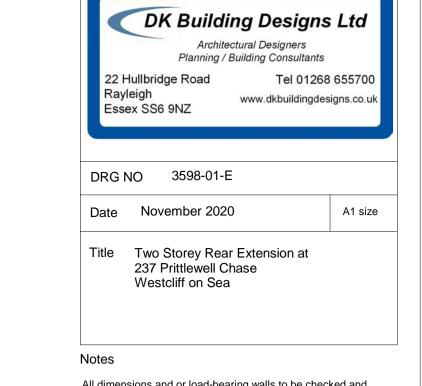


**Proposed Ground** 







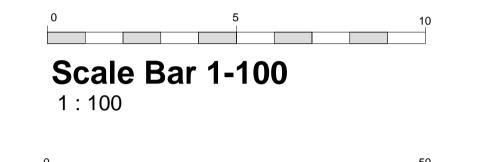


All dimensions and or load-bearing walls to be checked and agreed on site as correct by contractor prior to commencement of works and ordering of materials. Any discrepancies to be reported to DK Building Designs prior to commencement of works. DK Building Designs will accept no responsibility for works commenced on site prior to planning approval (if relevant) and building control approval and building control approval.

Plans are copyright and are not to be used without consent from DK Building Designs.

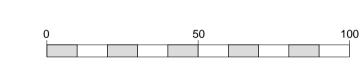
If applicable, clients / contractor to liaise with neighbours to abide with party wall act etc

All beam calculations (if applicable) as per seperate sheet. All stated spans of beams are clear spans only, between supports. Additional length to be added for end bearing of beams. Beams to cover full length of padstones.




Scale Bar 1-500

1:500



**Scale Bar 1-1250** 1:1250



**3D View Proposed** 

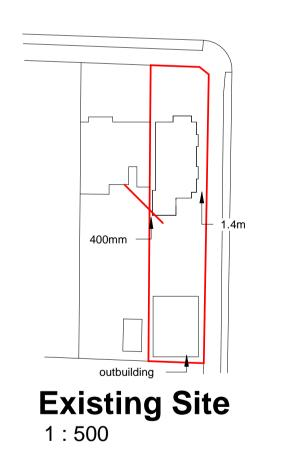


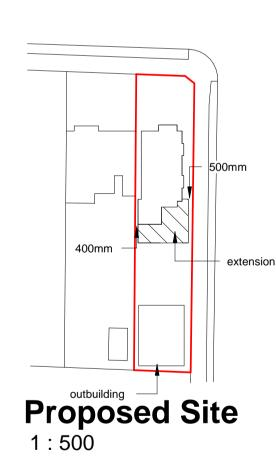
Proposed Side L

**3D View Proposed 2** 









Proposed Front 1:100

**Existing Front** 

1:100

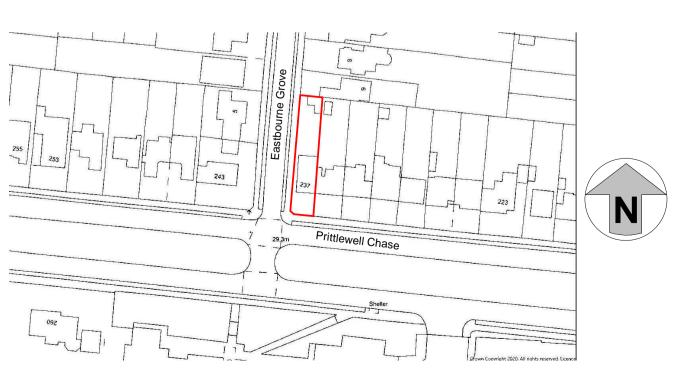


Proposed Rear

**Existing Side L** Existing Rear
1:100 1:100



**Existing Side R** 1:100



**Location Plan** 1:1250